StormSafe Cartridge Vault

StormSafe <u>Cartridge</u> Vaults are ideal for central drainage areas that require stormwater treatment beyond simple gross pollutants and trash removal. By utilizing the same proven filter technology from the StormBasin product line, the StormSafe Cartridge Vault can reduce concentrations of targeted stormwater pollutants in a cost-effective manner. The StormSafe Cartridge Vault is ideal for parking areas, storage areas and maintenance yards that have high concentrations of heavy metals, and oils & grease loads. **The StormSafe Cartridge Vault is a good choice for projects with a treatment flow rate of 3 cubic feet/sec or less**.

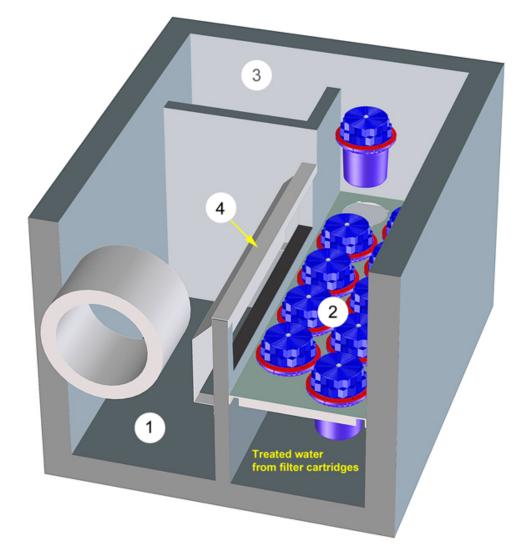


Multi-Chamber Vault

Inside the StormSafe Cartridge Vault there are 3 discrete chambers:

- Chamber 1: Pretreatment Chamber – Untreated water enters the StormSafe here
- Chamber 2: Filtration Chamber

 Contains the <u>filter cartridges</u>.
- Chamber 3: Outlet Chamber Located behind the Pretreatment and Filtration chambers, the Outlet chamber contains the outfall pipe



Treatment Process

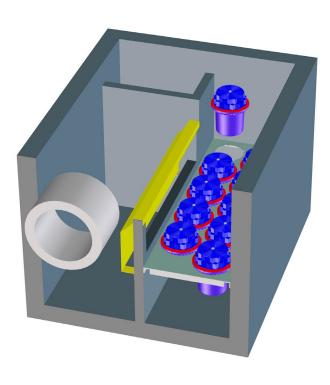
Stormwater runoff enters the vault through the Pretreatment chamber where the heaviest sediments begin to separate from the water and drop to the bottom of the chamber. As the runoff fills the chamber the water level rises upwards towards a rectangular opening or weir passing through the wall to the Filtration Chamber.

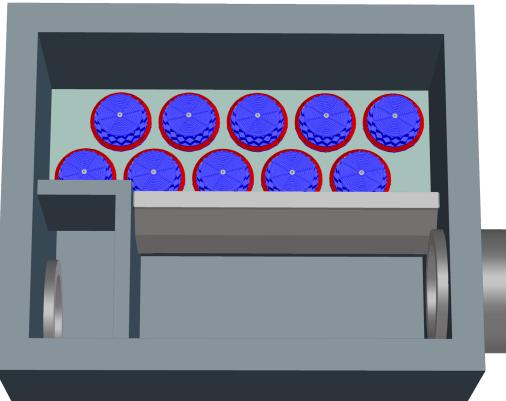




Treatment Process


To protect the Filtration Chamber from the floating trash, debris, and oils/grease in the runoff, the opening/weir connecting the Pretreatment to the Filtration Chamber is equipped with a full-length hood. This submerged hood, acts like an oil/water separator trapping floating material in the Pretreatment Chamber. This simple process protects the filter cartridges – extending their service life and allowing optimum treatment flow rates.





Treatment Process

Water leaving the Pretreatment Chamber enters the Filtration Chamber where it is filtered through Fabco cartridges held in a permanently installed mounting plate. The treated water leaving the cartridges drops down below the mounting plate and flows directly into the Outlet Chamber where it exits the treatment process.



PA StormSafe Installation

https://www.youtube.com/watch?v=s22TK_aRycA&feature=emb_logo

